Panasonic

Power Choke Coil

Series: PCC-D126H (NX3)

Low profile, High power, Low loss



Features

- High power, high inductance (No saturation performance limitation due to its metal dust core) (27 A to 36 A/0.80 µH to 0.45 µH)
- Low loss due to low R_{DC} (using flat wire)
- Low buzz noise due to its gap-less structure
- Surface mount, low profile (H)6.0 mm×(L)13.0 mm×(W)12.9 mm

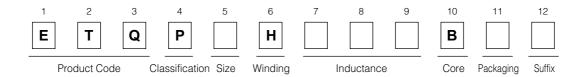
Recommended Applications

- DC-DC converter for CPU in PCs
- Thin on-board power supply modules for servers

Standard Packing Quantity

• 500 pcs./Reel

Explanation of Part Numbers



Standard Parts

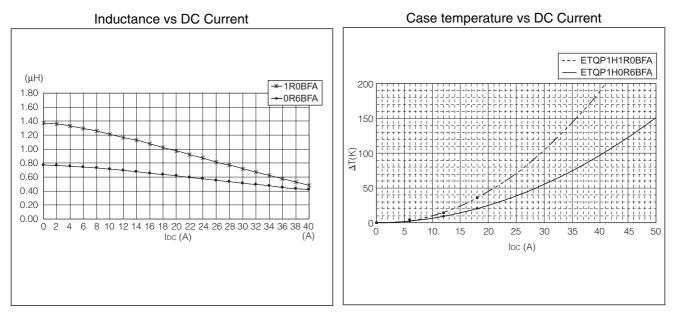
Part No.	Inductance (at 20 °C)*1						
	L1			L2 (Reference)		Rated	DC resistance
	(µH)	Tolerance (%)	Measurement current (A)	(µH)	Measurement current (A)	current (A)* ²	(at 20 °C) (mΩ) max.
ETQP1H0R6BFA	0.60	±25	26	0.45	36	26	0.90
ETQP1H1R0BFA	1.00	±20	19	0.80	27	19	1.56

(*1) Inductance is measured at 100 kHz.

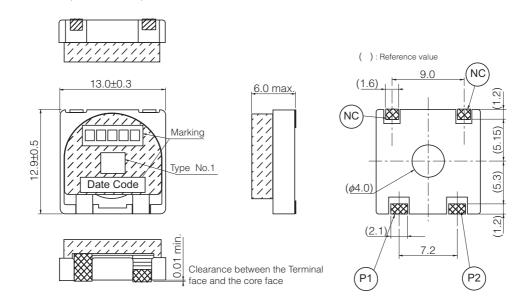
(*2) Rated current defines actual value of DC current, when temperature rise of coil becomes 40 K.

Design and specifications are each subject to change without notice. Ask factory for the current technical specifications before purchase and/or use. Should a safety concern arise regarding this product, please be sure to contact us immediately.

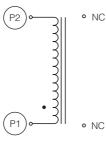
Performance Characteristics (Reference)



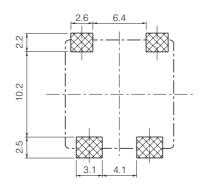
Dimensions in mm (not to scale)



Connection



Recommended Land Pattern in mm (not to scale)



■ <u>A</u>Safety Precautions

Refer 92 page.